ENROLLMENT BY LEVEL REPORT

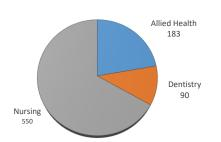
Spring 2020

Male/Female Ethnic (IPEDS) Totals

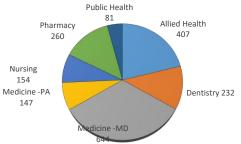
University of Oklahoma Health Sciences Center

						_																															
						AFRICAN											AMERICAN				HAWAIIAN/																
LEVEL/COLLEGE			CAUCASIAN				AMERICAN HISPANIC						ASIAN			INDIAN				PACIFIC ISLANDER				INTERNATIONAL				ı	MULTI-ETHNIC				UNREPORTED				
LEVEL/COLLEGE		1				2 3						4			5				7				6				8				U						
	тот	М	F	U	%	м	F	U	%	М	F	U	%	М	F	U	%	М	F	U	%	М	F	U	%	М	F	U	%	м	F	U	%	М	F	U	%
UNDERGRADUATE	823	53	492	0	66%	3	25	0	3%	9	67	0	9%	12	37	0	6%	0	27	0	3%	0	0	0	0%	0	2	0	0%	1	18	0	2%	7	70	0	9%
Allied Health	183	14	112	0	69%	1	2	0	2%	0	13	0	7%	5	10	0	8%	0	3	0	2%	0	0	0	0%	0	0	0	0%	0	6	0	3%	1	16	0	9%
Dentistry	90	0	54	0	60%	0	1	0	1%	0	10	0	11%	1	2	0	3%	0	8	0	9%	0	0	0	0%	0	0	0	0%	0	4	0	4%	0	10	0	11%
Nursing	550	39	326	0	66%	2	22	0	4%	9	44	0	10%	6	25	0	6%	0	16	0	3%	0	0	0	0%	0	2	0	0%	1	8	0	2%	6	44	0	9%
PROFESSIONAL	1925	476	742	0	63%	26	32	0	3%	30	60	0	5%	116	147	0	14%	25	43	0	4%	1	0	0	0%	4	8	0	1%	35	53	0	5%	42	85	0	7%
Allied Health	407	53	242	0	72%	1	4	0	1%	3	12	0	4%	10	7	0	4%	3	12	0	4%	1	0	0	0%	1	2	0	1%	2	9	0	3%	8	37	0	11%
Dentistry	232	86	61	0	63%	2	1	0	1%	6	5	0	5%	20	23	0	19%	1	2	0	1%	0	0	0	0%	2	1	0	1%	1	6	0	3%	8	7	0	6%
Medicine -MD	644	223	167	0	61%	12	7	0	3%	13	13	0	4%	53	63	0	18%	14	4	0	3%	0	0	0	0%	0	0	0	0%	31	27	0	9%	10	7	0	3%
Medicine -PA	147	30	82	0	76%	0	1	0	1%	0	8	0	5%	1	6	0	5%	0	6	0	4%	0	0	0	0%	0	0	0	0%	0	5	0	3%	2	6	0	5%
Nursing	154	13	93	0	69%	0	6	0	4%	1	10	0	7%	0	8	0	5%	3	10	0	8%	0	0	0	0%	0	0	0	0%	1	4	0	3%	0	5	0	3%
Pharmacy	260	48	73	0	47%	10	10	0	8%	4	9	0	5%	28	33	0	23%	1	7	0	3%	0	0	0	0%	1	2	0	1%	0	2	0	1%	14	18	0	12%
Public Health	81	23	24	0	58%	1	3	0	5%	3	3	0	7%	4	7	0	14%	3	2	0	6%	0	0	0	0%	0	3	0	4%	0	0	0	0%	0	5	0	6%
GRADUATE COLLEGE	285	54	93	0	52%	4	9	0	5%	4	9	0	5%	9	2	0	4%	0	5	0	2%	0	0	0	0%	42	39	0	28%	1	4	0	2%	3	7	0	4%
Allied Health	33	4	20	0	73%	0	0	0	0%	0	0	0	0%	0	0	0	0%	0	1	0	3%	0	0	0	0%	3	1	0	12%	0	0	0	0%	0	4	0	12%
Dentistry	15	8	3	0	73%	0	1	0	7%	0	0	0	0%	0	0	0	0%	0	0	0	0%	0	0	0	0%	1	1	0	13%	0	0	0	0%	1	0	0	7%
Graduate -CTS	19	3	4	0	37%	0	3	0	16%	0	1	0	5%	0	1	0	5%	0	0	0	0%	0	0	0	0%	4	3	0	37%	0	0	0	0%	0	0	0	0%
Medicine	143	27	41	0	48%	1	0	0	1%	4	5	0	6%	4	1	0	3%	0	2	0	1%	0	0	0	0%	26	27	0	37%	0	2	0	1%	1	2	0	2%
Nursing	12	0	8	0	67%	0	4	0	33%	0	0	0	0%	0	0	0	0%	0	0	0	0%	0	0	0	0%	0	0	0	0%	0	0	0	0%	0	0	0	0%
Pharmacy	15	2	5	0	47%	0	0	0	0%	0	1	0	7%	2	0	0	13%	0	0	0	0%	0	0	0	0%	3	2	0	33%	0	0	0	0%	0	0	0	0%
Public Health	48	10	12	0	46%	3	1	0	8%	0	2	0	4%	3	0	0	6%	0	2	0	4%	0	0	0	0%	5	5	0	21%	1	2	0	6%	1	1	0	4%
TOTAL OUHSC	3071	591	1346	0	63%	33	69	0	3%	43	136	0	6%	137	186	0	11%	25	76	0	3%	1	0	0	0%	47	49	0	3%	37	75	0	4%	52	162	0	7%
Allied Health	623	71	374	0	71%	2	6	0	1%	3	25	0	4%	15	17	0	5%	3	16	0	3%	1	0	0	0%	4	3	0	1%	2	15	0	3%	9	57	0	11%
Dentistry	337	94	118	0	63%	2	3	0	1%	6	15	0	6%	21	25	0	14%	1	10	0	3%	0	0	0	0%	3	2	0	1%	1	10	0	3%	9	17	0	8%
Graduate -CTS	19	3	4	0	37%	0	6	0	32%	0	1	0	5%	0	1	0	5%	0	0	0	0%	0	0	0	0%	4	3	0	37%	0	0	0	0%	0	0	0	0%
Medicine	934	280	290	0	61%	13	8	0	2%	17	26	0	5%	58	70	0	14%	14	12	0	3%	0	0	0	0%	26	27	0	6%	31	34	0	7%	13	15	0	3%
Nursing	716	52	427	0	67%	2	32	0	5%	10	54	0	9%	6	33	0	5%	3	26	0	4%	0	0	0	0%	0	2	0	0%	2	12	0	2%	6	49	0	8%
Pharmacy	275	50	78	0	47%	10	10	0	7%	4	10	0	5%	30	33	0	23%	1	7	0	3%	0	0	0	0%	4	4	0	3%	0	2	0	1%	14	18	0	12%
Public Health	129	33	36	0	53%	4	4	0	6%	3	5	0	6%	7	7	0	11%	3	4	0	5%	0	0	0	0%	5	8	0	10%	1	2	0	2%	1	6	0	5%
Norman Inter-Campus	29	6	14	0	69%	0	0	0	0%	0	0	0	0%	0	0	0	0%	0	0	0	0%	0	0	0	0%	0	0	0	0%	0	0	0	0%	0	0	0	0%
Non-Degree	9	2	5	0	78%	0	0	0	0%	0	0	0	0%	0	0	0	0%	0	1	0	11%	0	0	0	0%	1	0	0	11%	0	0	0	0%	0	0	0	0%

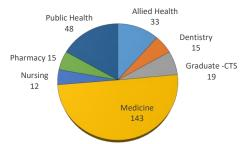




PROFESSIONAL ENROLLMENT



GRADUATE COLLEGE ENROLLMENT



IPEDS (Integrated Postsecondary Education Data System) is the core postsecondary education data collection program for the National Center for Education Statistics, a part of the Institute for Education Sciences within the United States Department of Education.

Prepared by the Office of Institutional Research using census data collected on January 27, 2020