ENROLLMENT SUMMARY BY DEGREE

Credit Enrollment and Full-Time Equivalent (FTE) Enrollment

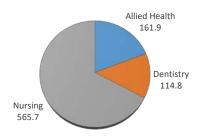
LEVEL/COLLEGE	HEADCOUNT			ENROLLMENT CREDIT ^a		FULL-TIME EQUIV b
	тот	Male	Female	Credit	Clock	Enrollment Total
UNDERGRADUATE	853	100	753	12622	0	842.5
Allied Health	176	20	156	2426	0	161.9
Dentistry	93	1	92	1720	0	114.8
Nursing	584	79	505	8476	0	565.7
HEALTH PROFESSIONAL	2060	756	1304	30946	329397	2579.5
Allied Health	462	87	375	5763	0	481.1
Dentistry	237	130	107	4648	0	387.0
Medicine -MD	658	366	292	10965	329397	914.1
Medicine -PA	218	45	173	3297	0	274.9
Nursing	144	13	131	1067	0	88.9
Pharmacy	238	86	152	4164	0	346.9
Public Health	103	29	74	1042	0	86.7
GRADUATE COLLEGE (MS, PhD)	288	117	171	2313	0	192.9
Allied Health	19	6	13	106	0	8.8
Dentistry	21	11	10	218	0	18.2
Graduate -CTS	20	7	13	125	0	10.4
Medicine	149	63	86	1312	0	109.5
Nursing	14	0	14	114	0	9.5
Pharmacy	19	9	10	136	0	11.3
Public Health	46	21	25	302	0	25.2
TOTAL OUHSC	3238	988	2250	46055	329397	3629.4
Allied Health	657	113	544	8295	0	651.8
Dentistry	351	142	209	6586	0	519.9
Graduate -CTS	20	7	13	125	0	10.4
Medicine	1025	474	551	15574	329397	1298.4
Nursing	742	92	650	9657	0	664.1
Pharmacy	257	95	162	4300	0	358.2
Public Health	149	50	99	1344	0	111.9
Norman Inter-Campus	28	12	16	151	0	12.6
Non-Degree	9	3	6	23	0	1.9

Prepared by the Office of Institutional Research using census data collected on September 3, 2021

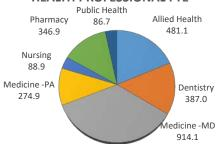
Fall 2021

University of Oklahoma Health Sciences Center

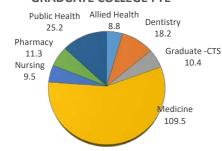
UNDERGRADUATE FTE



HEALTH PROFESSIONAL FTE



GRADUATE COLLEGE FTE



^a Most OUHSC programs award semester hour credits representing an hour of class (lecture) or three hours of laboratory work each week for an academic semester. Programs awarding credit in clock hours (as reflected in the table above) have been converted to semester hour credits for ease of comparison (clock hours/30).

^b Full-Time Equivalent enrollment for Fall and Spring semesters is calculated by dividing Graduate and Professional enrollment credit hours by 12, the Undergraduate enrollment credit hours by 15. Full-Time Equivalent enrollment for Summer semesters is calculated by dividing enrollment credit hours for all levels by 6.