ENROLLMENT SUMMARY BY DEGREE

Credit Enrollment and Full-Time Equivalent (FTE) Enrollment

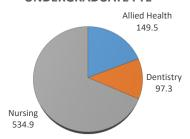
LEVEL/COLLEGE	HEADCOUNT			ENROLLMENT CREDIT ^a		FULL-TIME EQUIV b
	тот	Male	Female	Credit	Clock	Enrollment Total
UNDERGRADUATE	819	85	733	11721	0	781.7
Allied Health	178	17	160	2242	0	149.5
Dentistry	91	1	90	1462	0	97.3
Nursing	550	67	483	8017	0	534.9
HEALTH PROFESSIONAL	1936	745	1189	29749	313126	2472.6
Allied Health	434	91	343	5177	0	431.2
Dentistry	232	134	98	4955	0	413.1
Medicine -MD	652	359	293	10532	313126	871.3
Medicine -PA	148	33	115	3404	0	283.8
Nursing	147	14	132	938	0	78.2
Pharmacy	227	81	146	3794	0	316.1
Public Health	96	33	62	949	0	79.0
GRADUATE COLLEGE (MS, PhD)	272	107	165	2016	0	168.0
Allied Health	25	7	18	132	0	11.0
Dentistry	14	8	6	190	0	15.8
Graduate -CTS	19	5	14	94	0	7.9
Medicine	140	62	78	1069	0	89.1
Nursing	14	0	14	106	0	8.8
Pharmacy	18	9	9	120	0	10.0
Public Health	42	16	26	305	0	25.4
TOTAL OUHSC	3072	953	2116	43730	313126	3442.4
Allied Health	637	115	521	7551	0	591.7
Dentistry	337	143	194	6607	0	526.2
Graduate -CTS	19	5	14	94	0	7.9
Medicine	940	454	486	15005	313126	1244.2
Nursing	711	81	629	9061	0	621.9
Pharmacy	245	90	155	3914	0	326.1
Public Health	138	49	88	1254	0	104.4
Norman Inter-Campus	33	14	19	200	0	16.7
Non-Degree	12	2	10	44	0	3.4

Prepared by the Office of Institutional Research using census data collected on February 1, 2021

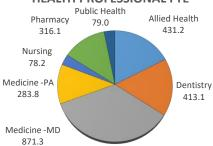
Spring 2021

University of Oklahoma Health Sciences Center

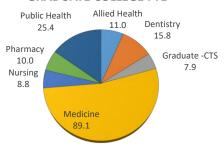
UNDERGRADUATE FTE



HEALTH PROFESSIONAL FTE



GRADUATE COLLEGE FTE



^a Most OUHSC programs award semester hour credits representing an hour of class (lecture) or three hours of laboratory work each week for an academic semester. Programs awarding credit in clock hours (as reflected in the table above) have been converted to semester hour credits for ease of comparison (clock hours/30).

^b Full-Time Equivalent enrollment for Fall and Spring semesters is calculated by dividing Graduate and Professional enrollment credit hours by 12, the Undergraduate enrollment credit hours by 15. Full-Time Equivalent enrollment for Summer semesters is calculated by dividing enrollment credit hours for all levels by 6.