## **ENROLLMENT SUMMARY BY DEGREE**

Credit Enrollment and Full-Time Equivalent (FTE) Enrollment

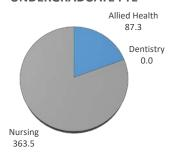
LEVEL/COLLEGE	HEADCOUNT			ENROLLMENT CREDIT <sup>a</sup>		FULL-TIME EQUIV b
	тот	Male	Female	Credit	Clock	<b>Enrollment Total</b>
UNDERGRADUATE	293	55	238	2703	0	450.7
Allied Health	95	18	77	524	0	87.3
Dentistry	0	0	0	0	0	0.0
Nursing	198	37	161	2179	0	363.5
HEALTH PROFESSIONAL	1484	513	971	11691	89585	1952.5
Allied Health	422	81	341	3079	0	513.2
Dentistry	237	130	107	1704	0	283.7
Medicine -MD	333	189	144	2962	89585	497.9
Medicine -PA	218	45	173	2752	0	458.7
Nursing	109	9	100	377	0	62.8
Pharmacy	118	45	73	666	0	111.0
Public Health	47	14	33	151	0	25.2
GRADUATE COLLEGE (MS, PhD)	238	101	137	825	0	137.4
Allied Health	15	4	11	46	0	7.7
Dentistry	19	11	8	87	0	14.5
Graduate -CTS	17	6	11	47	0	7.8
Medicine	123	60	63	431	0	71.8
Nursing	13	0	13	51	0	8.5
Pharmacy	19	9	10	57	0	9.5
Public Health	32	11	21	106	0	17.7
TOTAL OUHSC	2035	677	1358	15285	89585	2551.6
Allied Health	532	103	429	3649	0	608.1
Dentistry	256	141	115	1791	0	298.1
Graduate -CTS	17	6	11	47	0	7.8
Medicine	674	294	380	6145	89585	1028.4
Nursing	320	46	274	2607	0	434.8
Pharmacy	137	54	83	723	0	120.5
Public Health	79	25	54	257	0	42.9
Norman Inter-Campus	16	7	9	50	0	8.3
Non-Degree	4	1	3	16	0	2.7

Prepared by the Office of Institutional Research using census data collected on June 11, 2021

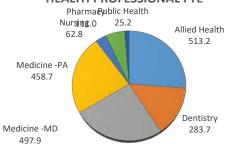
# **Summer 2021**

### **University of Oklahoma Health Sciences Center**

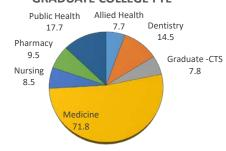
### **UNDERGRADUATE FTE**



### **HEALTH PROFESSIONAL FTE**



### **GRADUATE COLLEGE FTE**



<sup>&</sup>lt;sup>a</sup> Most OUHSC programs award semester hour credits representing an hour of class (lecture) or three hours of laboratory work each week for an academic semester. Programs awarding credit in clock hours (as reflected in the table above) have been converted to semester hour credits for ease of comparison (clock hours/30).

<sup>&</sup>lt;sup>b</sup> Full-Time Equivalent enrollment for Fall and Spring semesters is calculated by dividing Graduate and Professional enrollment credit hours by 12, the Undergraduate enrollment credit hours by 15. Full-Time Equivalent enrollment for Summer semesters is calculated by dividing enrollment credit hours for all levels by 6.