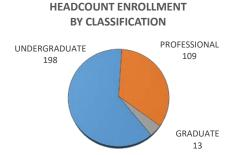
COLLEGE OF NURSING - ENROLLMENT SUMMARY BY DEGREE

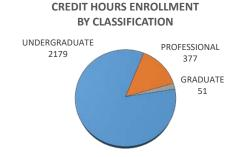
Summer 2021

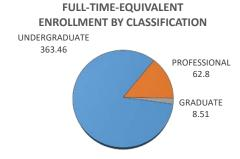
Credit Enrollment and Full-Time Equivalent (FTE) Enrollment

University of	of Oklahoma	Health	Sciences	Center

oreart Emoniment and rain Time Equi										
CLASSIFICATION		ENROLLMENT		ENROLLMENT - TULSA		STUDENT CREDIT HOURS		FULL-TIME EQUIV		
	Male	Female	TOTAL	Male	Female	TOTAL	TOTAL	TULSA	TOTAL	TULSA
UNDERGRADUATE	37	161	198	16	63	79	2179	875	363.46	145.94
Third-Year Students	20	80	100	11	35	46	1200	552	200	92
Fourth-Year Students	17	81	98	5	28	33	979	323	163.46	53.94
PROFESSIONAL	9	100	109	2	22	24	377	77	62.8	12.84
Professional	9	100	109	2	22	24	377	77	62.8	12.84
Professional - Special	0	0	0	0	0	0	0	0	0	0
GRADUATE	0	13	13	0	0	0	51	0	8.51	0
Graduate Students	0	13	13	0	0	0	51	0	8.51	0
Graduate - Unclassified	0	0	0	0	0	0	0	0	0	0
TOTAL - COLLEGE OF NURSING	46	274	320	18	85	103	2607	952	434.77	158.78







^{*} Full-Time Equivalent enrollment for Fall and Spring semesters is calculated by dividing Graduate and Professional enrollment credit hours by 12, the Undergraduate enrollment credit hours by 15. Full-Time Equivalent enrollment for Summer semesters is calculated by dividing enrollment credit hours for all levels by 6.