ENROLLMENT SUMMARY BY DEGREE

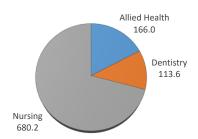
Credit Enrollment and Full-Time Equivalent (FTE) Enrollment

LEVEL/COLLEGE	HEADCOUNT			ENROLLMENT CREDIT ^a		FULL-TIME EQUIV b
LEVEL/ COLLEGE	тот	Male	Female	Credit	Clock	Enrollment Total
UNDERGRADUATE	984	100	884	14390	0	959.8
Allied Health	185	24	161	2492	0	166.0
Dentistry	92	1	91	1702	0	113.6
Nursing	707	75	632	10196	0	680.2
HEALTH PROFESSIONAL	2076	699	1377	30862	332442	2577.0
Allied Health	463	93	370	5846	0	487.9
Dentistry	242	119	123	4685	0	390.2
Medicine -MD	636	342	294	11010	332442	922.3
Medicine -PA	213	39	174	3171	0	264.2
Nursing	205	10	195	1562	0	130.4
Pharmacy	211	67	144	3616	0	301.1
Public Health	106	29	77	972	0	80.9
GRADUATE COLLEGE (MS, PhD)	307	127	180	2496	0	208.1
Allied Health	12	4	8	2496 75	0	6.3
Dentistry	21	12	9	237	0	19.8
Graduate -CTS	20	7	13	90	0	7.5
Medicine	20 175	, 73	102	1533	0	127.8
Nursing	175	0	15	99	0	8.2
Pharmacy	19	10	9	131	0	10.9
Public Health	45	21	24	331	0	27.6
i ubile ricultii		21	24	331	O	27.0
TOTAL OUHSC	3388	933	2455	47840	332442	3752.5
Allied Health	660	121	539	8413	0	660.1
Dentistry	355	132	223	6624	0	523.6
Graduate -CTS	20	7	13	90	0	7.5
Medicine	1024	454	570	15714	332442	1314.4
Nursing	927	85	842	11857	0	818.8
Pharmacy	230	77	153	3747	0	312.0
Public Health	151	50	101	1303	0	108.5
Norman Inter-Campus	17	7	10	80	0	6.7
Non-Degree	4	0	4	12	0	1.0

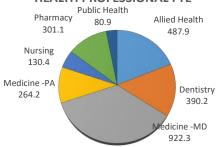
Prepared by the Office of Institutional Research using census data collected on September 2, 2022

Fall 2022 University of Oklahoma Health Sciences Center

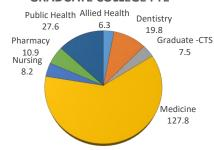
UNDERGRADUATE FTE



HEALTH PROFESSIONAL FTE



GRADUATE COLLEGE FTE



^a Most OUHSC programs award semester hour credits representing an hour of class (lecture) or three hours of laboratory work each week for an academic semester. Programs awarding credit in clock hours (as reflected in the table above) have been converted to semester hour credits for ease of comparison (clock hours/30).

^b Full-Time Equivalent enrollment for Fall and Spring semesters is calculated by dividing Graduate and Professional enrollment credit hours by 12, the Undergraduate enrollment credit hours by 15. Full-Time Equivalent enrollment for Summer semesters is calculated by dividing enrollment credit hours for all levels by 6.