ENROLLMENT SUMMARY BY DEGREE

Credit Enrollment and Full-Time Equivalent (FTE) Enrollment

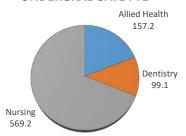
LEVEL/COLLEGE	HEADCOUNT			ENROLLMENT CREDIT ^a		FULL-TIME EQUIV b
LEVEL/COLLEGE	тот	Male	Female	Credit	Clock	Enrollment Total
UNDERGRADUATE	859	100	759	12376	0	825.5
Allied Health	182	22	160	2358	0	157.2
Dentistry	93	1	92	1489	0	99.1
Nursing	584	77	507	8529	0	569.2
HEALTH PROFESSIONAL	1956	728	1228	30991	333913	2575.6
Allied Health	443	85	358	5335	0	444.3
Dentistry	237	130	107	5198	0	433.6
Medicine -MD	651	359	292	11239	333913	929.5
Medicine -PA	143	30	113	3283	0	273.8
Nursing	153	15	138	1050	0	87.6
Pharmacy	225	80	145	3799	0	316.4
Public Health	104	29	75	1087	0	90.5
GRADUATE COLLEGE (MS, PhD)	274	109	165	1976	0	164.6
Allied Health	18	6	12	101	0	8.4
Dentistry	17	7	10	208	0	17.3
Graduate -CTS	21	8	13	111	0	9.3
Medicine	143	57	86	1038	0	86.5
Nursing	11	0	11	94	0	7.8
Pharmacy	17	9	8	116	0	9.7
Public Health	47	22	25	308	0	25.7
TOTAL OUHSC	3122	951	2171	45488	333913	3577.7
Allied Health	643	113	530	7794	0	609.9
Dentistry	347	138	209	6895	0	550.0
Graduate -CTS	21	8	13	111	0	9.3
Medicine	937	446	491	15560	333913	1289.7
Nursing	748	92	656	9673	0	664.6
Pharmacy	242	89	153	3915	0	326.1
Public Health	151	51	100	1395	0	116.2
Norman Inter-Campus	26	10	16	121	0	10.1
Non-Degree	7	4	3	24	0	1.9

Prepared by the Office of Institutional Research using census data collected on January 31, 2022

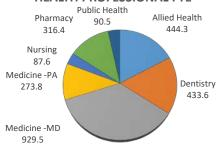
Spring 2022

University of Oklahoma Health Sciences Center

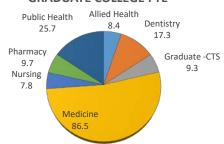
UNDERGRADUATE FTE



HEALTH PROFESSIONAL FTE



GRADUATE COLLEGE FTE



^a Most OUHSC programs award semester hour credits representing an hour of class (lecture) or three hours of laboratory work each week for an academic semester. Programs awarding credit in clock hours (as reflected in the table above) have been converted to semester hour credits for ease of comparison (clock hours/30).

^b Full-Time Equivalent enrollment for Fall and Spring semesters is calculated by dividing Graduate and Professional enrollment credit hours by 12, the Undergraduate enrollment credit hours by 15. Full-Time Equivalent enrollment for Summer semesters is calculated by dividing enrollment credit hours for all levels by 6.