ENROLLMENT SUMMARY BY DEGREE

Credit Enrollment and Full-Time Equivalent (FTE) Enrollment

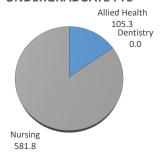
LEVEL/COLLEGE	HEADCOUNT			ENROLLMENT CREDIT ^a		FULL-TIME EQUIV b
LEVEL/COLLEGE	тот	Male	Female	Credit	Clock	Enrollment Total
UNDERGRADUATE	577	94	483	4120	0	687.1
Allied Health	112	23	89	632	0	105.3
Dentistry	0	0	0	0	0	0.0
Nursing	465	71	394	3488	0	581.8
HEALTH PROFESSIONAL	1491	465	1026	12106	98086	2013.0
Allied Health	429	90	339	2935	0	488.8
Dentistry	243	117	126	1748	0	291.0
Medicine -MD	316	173	143	3297	98086	545.5
Medicine -PA	218	38	180	2794	0	465.8
Nursing	158	7	151	658	0	109.5
Pharmacy	95	32	63	580	0	96.7
Public Health	32	8	24	94	0	15.7
GRADUATE COLLEGE (MS, PhD)	254	108	146	857	0	142.8
Allied Health	9	2	7	30	0	5.0
Dentistry	18	10	8	83	0	13.8
Graduate -CTS	16	6	10	39	0	6.5
Medicine	150	65	85	505	0	84.2
Nursing	8	0	8	34	0	5.7
Pharmacy	14	7	7	42	0	7.0
Public Health	39	18	21	124	0	20.7
TOTAL OUHSC	2331	668	1663	17096	98086	2845.1
Allied Health	550	115	435	3597	0	599.2
Dentistry	261	127	134	1831	0	304.8
Graduate -CTS	16	6	10	39	0	6.5
Medicine	684	276	408	6596	98086	1095.4
Nursing	631	78	553	4180	0	697.0
Pharmacy	109	39	70	622	0	103.7
Public Health	71	26	45	218	0	36.4
Norman Inter-Campus	0	0	0	0	0	0.0
Non-Degree	9	1	8	13	0	2.2

Prepared by the Office of Institutional Research using census data collected on June 11, 2023

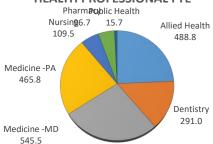
Summer 2023

University of Oklahoma Health Sciences Center

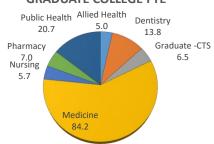
UNDERGRADUATE FTE



HEALTH PROFESSIONAL FTE



GRADUATE COLLEGE FTE



^a Most OUHSC programs award semester hour credits representing an hour of class (lecture) or three hours of laboratory work each week for an academic semester. Programs awarding credit in clock hours (as reflected in the table above) have been converted to semester hour credits for ease of comparison (clock hours/30).

^b Full-Time Equivalent enrollment for Fall and Spring semesters is calculated by dividing Graduate and Professional enrollment credit hours by 12, the Undergraduate enrollment credit hours by 15. Full-Time Equivalent enrollment for Summer semesters is calculated by dividing enrollment credit hours for all levels by 6.