
## **ALLIED HEALTH - ENROLLMENT SUMMARY BY DEGREE**

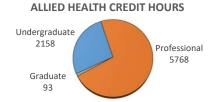
## Spring 2024

Credit Enrollment and Full-Time Equivalent (FTE) Enrollment

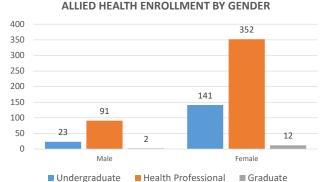
University of Oklahoma Health Sciences Center

Credit Enrollment and Full-Time E	quivalent	(FTE) Enro	ollment								University	of Oklaho	ma Healti	n Science	es Cente
Division of Study	Junior/1st Year			Senior/2nd Year			Graduate/Professional			TOTAL			TULSA		
	тот	Male	Female	тот	Male	Female	TOT	Male	Female	Male	Female	тот	тот	Male	Female
UNDERGRADUATE	76	10	66	88	13	75	0	0	0	23	141	164	8	0	8
Clinical Dietetics/Nutritional Sciences	0	0	0	0	0	0	0	0	0	0	0	0	0	0	0
Communication Sciences & Disorders	32	2	30	23	0	23	0	0	0	2	53	55	0	0	0
Medical Imaging & Radiation Sciences	44	8	36	65	13	52	0	0	0	21	88	109	8	0	8
Nuclear Medicine	4	2	2	7	0	7	0	0	0	2	9	11	0	0	0
Radiation Sciences	8	1	7	5	0	5	0	0	0	1	12	13	0	0	0
Radiation Therapy	8	2	6	13	6	7	0	0	0	8	13	21	0	0	0
Radiography	7	3	4	15	7	8	0	0	0	10	12	22	0	0	0
Sonography	17	0	17	25	0	25	0	0	0	О	42	42	8	0	8
Special Student	0	0	0	0	0	0	0	0	0	0	0	0	0	0	0
HEALTH PROFESSIONAL	0	0	0	0	0	0	443	91	352	91	352	443	143	36	107
Audiology - AuD	0	0	0	0	0	0	22	2	20	2	20	22	0	0	0
Coordinated MA in Dietetics	0	0	0	0	0	0	31	5	26	5	26	31	0	0	0
Occupational Therapy - MOT	0	0	0	0	0	0	39	1	38	1	38	39	19	0	19
Occupational Therapy - ODT	0	0	0	0	0	0	88	7	81	7	81	88	46	6	40
Physical Therapy - DPT	0	0	0	0	0	0	207	73	134	73	134	207	78	30	48
Rehab Sciences - DSC Internet	0	0	0	0	0	0	14	1	13	1	13	14	0	0	0
Speech Language Pathology - MA	0	0	0	0	0	0	42	2	40	2	40	42	0	0	0
Geriatrics/Gerontology Cert	0	0	0	0	0	0	0	0	0	0	0	0	0	0	0
Diatetic Internships	0	0	0	0	0	0	0	0	0	0	0	0	0	0	0
Special Student	0	0	0	0	0	0	0	0	0	0	0	0	0	0	0
GRADUATE	0	0	0	0	0	0	14	2	12	2	12	14	1	0	1
Allied Health Sciences (PhD)	0	0	0	0	0	0	9	2	7	2	7	9	0	0	0
AHS Medical Dosimetry (MS)	0	0	0	0	0	0	0	0	0	0	0	0	0	0	0
Comm Sci & Disorders - Audiology (PhD)	0	0	0	0	0	0	0	0	0	0	0	0	0	0	0
CSD - Speech-Lang Pathology (PhD)	0	0	0	0	0	0	0	0	0	0	0	0	0	0	0
Nutritional Science (MS)	0	0	0	0	0	0	5	0	5	0	5	5	1	0	1
Special Student	0	0	0	0	0	0	0	0	0	0	0	0	0	0	0
TOTAL - ALLIED HEALTH	76	10	66	88	13	75	457	93	364	116	505	621	152	36	116
r	,,,	10	00	- 00	13	,,			JU <del>-7</del>	110	303	021			
HOURS ENROLLED	Under	graduate	Profes	ssional	Gra	duate	то	TAL	ALLIED LIEALTH ENDOLLMENT DV CENDED						









<sup>\*</sup>Full-Time Equivalent enrollment for Fall and Spring semesters is calculated by dividing Graduate and Professional enrollment credit hours by 12, the Undergraduate enrollment credit hours by 15. Full-Time Equivalent enrollment for Summer semesters is calculated by dividing enrollment credit hours for all levels by 6.

Prepared by the Office of Institutional Research using census data collected on January 29, 2024